An Analysis of Emotional Intelligence and Remuneration on Employee Performance Via Work Motivation at Medan Aviation Polytechnic

Bella Noer Achaddiah¹, Prihatin Lumbanraja², Yeni Absah³

^{1,2,3}Master of Management Science Study Program, Faculty of Economics and Business Universitas Sumatera Utara, North Sumatra, Indonesia

Corresponding Author: Bella Noer Achaddiah

DOI: https://doi.org/10.52403/ijrr.20230260

ABSTRACT

This study aims to determine the effect of emotional intelligence and remuneration on employee performance via work motivation at Medan Aviation Polytechnic. This type of research uses quantitative research methods. The sampling method used simple random sampling using a closed questionnaire, which ultimately obtained as many as 104 employees of the Medan Aviation Polytechnic. The study's findings show that emotional intelligence has a positive and significant effect on employee performance, remuneration has a positive and significant effect on employee performance, motivation has a positive and significant effect on employee performance, and emotional intelligence has a positive and significant effect on employee performance through motivation. Through motivation, remuneration has a positive and significant effect on employee performance at Medan Aviation Polytechnic.

Keywords: Emotional Intelligence, Remuneration, Employee Performance, Work Motivation

INTRODUCTION

Obviously, for-profit and not-for-profit organizations, as well as private businesses and government agencies, must pay particular attention to their current human resources, specifically by analyzing the work results of each employee in addition to other elements that influence employee work results. Companies and organizations

have goals to attain in the future, and employee performance is one element that fulfillment influences the of objectives. According to Arnada (2021), employee performance is the consequence of the conduct of workers who have been entrusted with the task of doing a job properly, thereby adding value to the organization and company. The COVID-19 pandemic has had an impact on all business procedures. With the policies implemented by the government to suppress the rate of spread of the COVID-19 virus since it was first identified until now, companies and organizations are required to create business strategies that can be implemented during the COVID-19 pandemic, including the aviation industry sector. One of the companies affected by the COVID-19 pandemic in the aviation sector is Medan Aviation Polytechnic. Medan Aviation Polytechnic (Medan Poltekbang) is a state university within the **Ministry** Transportation, which is under and responsible for the Head of the Transportation Human Resources Development Agency.

At the end of 2021, a ranking of work units under BPSDM Transportation was conducted based on the results of each work unit's financial performance, and the Medan Polytechnic was ranked 29th out of 32 work units with a realization of financial emonitoring of 96.30% and a deviation of -

2.89% from the target prognosis at the end of 2021 of 99.19%. From this description, it is clear that the overall performance of the Medan Poltekbang has not met the established benchmarks, indicating that the

performance of personnel in support of agency performance is not ideal. In addition, the average employee performance evaluation at the Medan Aviation Polytechnic will be shown below.

Table 1. Average Performance Evaluation of employees at Medan Aviation Polytechnic

No.	Performance Type	Performance Value Per Year		
		2020	2021	
1	Service Orientation	78,00	78,13	
2	Integrity	78,00	78,13	
3	Commitment	77,00	77,29	
4	Discipline	78,00	78,13	
5	Cooperation	77,00	77,00	

The table demonstrates that the average evaluation performance for Medan Poltekbang personnel increased by 0.13-0.29 points for service orientation, integrity, commitment, and employee disciplinary performance from 2020 to 2021. In this cooperation, of the value performance is fixed. According to this description, there is no substantial rise in supporting employee performance at its highest level. As per Goleman and Wibowo (2015), there are essential aspects that might affect employee performance, one of which is emotional intelligence in order to establish relationships within and outside the business and deliver the greatest possible service to the community. Other factors, such as emotional intelligence, determine the remaining 80% of a person's success in life. Intellectual intelligence (IO) accounts for around 20% of the successdetermining elements. Wirawan (2017), Zulaikha (2019), Ula (2020), and Fahira (2021) discovered via their research that emotional intelligence has a positive and significant impact on emplovee performance. However, it is different from the study done by Wicaksono (2020), who discovered that emotional intelligence has a negative and insignificant influence on employee performance.

According to Pasaribu (2020), o is the remuneration workers get in exchange for the sacrifices they have made for the organization. Remunerations is a way through which businesses may enhance employee performance. Salary, incentives or

bonuses, benefits, and facilities comprise compensation. Ruktipriangga (2022)discovered that remuneration and motivation had a positive and statistically impact significant on emplovee performance. In contrast, Fitri (2020) empirically demonstrates that remuneration has a negative and insignificant impact on employee performance. This suggests that remuneration has a minor influence but may significantly enhancing contribute to employee performance.

Motivation is another aspect that impacts employee performance. A lack of staff motivation at Medan Poltekbang might result in poor employee performance. Motivation is described as the factors that guide and encourage an individual's conduct or desire to engage in an activity, which is demonstrated by effort (Merihot and Marliani, 2017). Multiple studies, including those by Damanik (2020), Akbar, Harjianto, and Hadi Winata (2021), Masriah, Fauzi, and Kustini (2022), and Herdianto (2020), have shown that motivation has a positive and statistically significant influence on employee performance. However, Julianry, Syarief, Affandi, and Abdullah (2018) discovered that motivation hinders employee performance. This research thus aims to address the contradiction between these results.

Therefore, the aim of this study is to construct a model of the factors that affect the performance of employees at the Medan Aviation Polytechnic. The study's practical ramifications are anticipated to be

considered by organizations seeking to enhance employee performance. In terms of emotional intelligence, remuneration, motivation, and employee performance, it is anticipated that theoretical implications will provide ideas for the development of human resource management in general and make empirical contributions.

LITERATURE REVIEW

Employee Performance

According to Rachmawati (2021), employee performance is related to the achievement of a person's work over a certain period of time. This work achievement relates to the output or output produced by the employee, which of course has an impact on the realization of the goals of the organization. (2021) adds that employee Ismawati performance is related to individual work that results from the tasks responsibilities given by the organization. Arnada (2021) emphasizes that employee performance is related to the results of the behavior of employees who are given responsibility for carrying out a job optimally, which will provide positive value to the organization. Employee performance refers to the quality and quantity of results obtained by employees or organizations in carrying out tasks and targets in accordance with the responsibilities assigned during a given time period (Emelias, 2021). Organizational performance is also based on how well employees do their jobs. This depends a lot on each person's personality, motivation, expectations, and how well they do their jobs as judged by management (Gibson, 2015).

Emotional Intelligence

According to Wirawan (2017), emotional intelligence is a person's capacity to better understand himself and others so that he may develop harmonious relationships with others. This self-awareness, as well as others' acknowledgment of it, is the realization of one's own strengths and shortcomings, which enables a person to position himself appropriately while

interacting with others. Because emotional intelligence is built on understanding the feelings of others, a person with high emotional intelligence will be self-aware, able to think logically and act favorably, and able to form healthy social interactions (Robbins, 2012). Emotional intelligence is also the capacity to comprehend one's own and other people's emotions, to differentiate between them, and to utilize this knowledge to guide one's thoughts and actions (Labbaf, 2011). Emotional intelligence, according to Haris (2021), is a talent that allows workers to cope with failure, regulate emotions and not exaggerate sensations of joy, manage moods, and handle stress so that cognitive abilities do not diminish. According to Vratskikh (2016), emotional intelligence has correlation with performance. Emotional intelligence is the capacity to regulate one's emotions, which impacts one's interactions with people, the quality of their relationships, and their professional achievement.

Remuneration

According to Majid (2021), compensation or remuneration from a company to employees for their services while working. As a form of caring for employees properly, companies should always pay attention to the remuneration given to employees so that they are able to achieve their goals easily. Dahlia (2021) argues that remuneration should be given to employees who have good performance in achieving organizational goals. Remuneration is a counter-performance to users of energy or services provided by employees companies, and it includes all rewards received by employees for their work in an organization (Elmi, 2018). According to **Robbins** three (2012),there are remuneration concepts commonly called "3 Ps." including "position," which remuneration based on the position occupied. In other words, the remuneration given is the same for each position at the same level. People, in this case employees, who are compensated by the company based on their special education and work. Performance is the provision of remuneration given to employees who have high performance (quality) or perform according to predetermined expectations.

Motivation

Motivation is something that pushes a person and encourages workers to go in the desired direction in order to accomplish organizational objectives (Bahri, 2018). According to Lestari (2020), motivation is anything that stimulates a person to act and do something; it indicates something complicated in an organism that asserts and drives the behavior or activity of a person towards a goal. Job motivation, according to Dahlia (2021), is the encouragement provided to people or workers by their superiors in order to develop excitement for their work. Motivation is a factor that influences a person's attitude and conduct in line with an organization's or company's desires, hence facilitating the achievement of organizational objectives (Hutabarat, 2021). Robbins and Judge (2015) state that there are four theories about job motivation: the hierarchy of needs theory, the X and Y theories, Frederick Hertzberg's two-factor theory, and McClelland's needs theory.

Hypotheses development

The hypothesis in this study is:

H1: Emotional intelligence has a positive and significant effect on employee performance at the Medan Aviation Polytechnic.

H2: Remuneration has a positive and significant effect on employee performance at the Medan Aviation Polytechnic.

H3: Emotional intelligence has a positive and significant effect on employee motivation at the Medan Aviation Polytechnic.

H4: Remuneration has a positive and significant effect on employee motivation at the Medan Aviation Polytechnic.

H5: Motivation has a positive and significant effect on employee performance at the Medan Aviation Polytechnic.

H6: Emotional intelligence has a positive and significant effect on employee performance through motivation at the Medan Aviation Polytechnic.

H7: Remuneration has a positive and significant effect on employee performance through motivation at the Medan Aviation Polytechnic.

RESEARCH METHODS

This study employs quantitative research methodologies. According to Sugivono (2018), the quantitative method can be interpreted as a research method based on the positivist philosophy, used to study specific samples by collecting data using instruments performing research and quantitative or statistical analysis in order to test hypotheses. Methods of data analysis based on descriptive statistics and path analysis were used with a population consisting of 139 employees of the Medan Aviation Polytechnic. As a result of simple random selection from the community, 104 employees of the Medan Aviation Polytechnic served as the study sample. Data gathering was done with a closed questionnaire, and this form questionnaire was used to give respondents a convenient means of delivering responses and to accommodate time constraints imposed on the study.

RESULTS

Respondent Characteristics

Table 2. Characteristics of Respondents				
Characteristics	Frequency	Percentage		
Gender				
Female	50	48,1		
Male	54	51.9		
Amount	104	100		
Age				
21-30 years old	15	14,4		
31-40 years old	57	54,8		
41-50 years old	18	17,3		
Above 50 years old	14	13.5		
Amount	104	100		
Working period				
1-10 years	49	47,1		
11 - 20 years	38	36.5		
Above 21 years	17	16,4		
Amount	104	100		
Education				
Senior high school	5	4,8		
Diploma	7	6,7		
Bachelor's degree	54	51.9		
Master's degree	38	36,6		
Amount	104	100		

Descriptive Statistical Analysis of Variables

Table 3. Summary of the results of the overall mean distribution of the questionnaire

on or the questionnaire		
Constructs	Mean	Categories
Emotional Intelligence (X1)	3.73	High
Remuneration (X2)	3.53	High
Motivation (Z)	3.45	High
Performance (Y)	3.61	High

Test the Classical Assumptions Normality Test

The normality test determines whether or not the residual values have a normal distribution. A decent regression model must contain residual values with a normal distribution.

Table 4. Kolmogorov-Smirnov Test Sub Structure I

One-Sample Kolmogorov	v-Smirnov Tes	st
		Unstandardized Residuals
N		104
Normal Parameters, b	Mean	.0000000
	Std. Deviation	4.17303297
Most Extreme Differences	Absolutely	.091
	Positive	.034
	Negative	091
Statistics test		.091
Asymp. Sig. (2-tailed)		.065c
 a. Test distribution is norm 	nal.	
 b. Calculated from data. 		
c. Lilliefors Significance C	Correction.	

The table displays the Kolmogorov-Smirnov value using Asymp. Sig (2-tailed) of 0.065 above 0.05 indicates that the substructure I examined in this study had a normal distribution.

Table 5. Kolmogorov-Smirnov Test Sub Structure II

One-Sample Kolmogorov	v-Smirnov T	est
		Unstandardized Residuals
N		104
Normal Parameters, b	Mean	.0000000
	Std. Deviation	on3.89708583
Most Extreme Differences	Absolutely	.083
	Positive	.083
	Negative	071
Statistics test		.083
Asymp. Sig. (2-tailed)		.076c
 a. Test distribution is norm 	nal.	
 b. Calculated from data. 		
 c. Lilliefors Significance C 	Correction.	

Table 5 displays the Kolmogorov Smirnov value using Asymp. Sig (2-tailed) of 0.076 is greater than 0.05, indicating that the substructure II examined in this study has a normal distribution.

Multicollinearity Test

Multicollinearity is tested by looking at the tolerance value and the variance inflation factor (VIF) value. A regression model is declared multicollinear if it has a tolerance value greater than 0.1 and a VIF value lower than 10.

Table 6. Multicollinearity Test Results of Sub Structure I

Variable	Tolerance	VIF	Description
Emotional	0.830	1,204	Multicollinearity does
Intelligence			not occur
Remuneration	0.830	1,204	Multicollinearity does
			not occur

Table 7 displays the findings of Substructure II multicollinearity testing on the study outcomes.

Table 7. Multicollinearity Test Results of Sub Structure II

Variable	Tolerance	VIF	Description
Emotional	0.790	1,266	Multicollinearity does
Intelligence			not occur
Remuneration	0.628	1,591	Multicollinearity does
			not occur
Work Motivation	0.634	1,577	Multicollinearity does
			not occur

DV: Employee Performance

The tolerance and VIF values in this investigation did not suffer from multicollinearity, as seen in Tables 6 and 7. This is shown by the two independent variables in substructure I with a tolerance value more than 0.1 and a VIF value less

than 10, as well as the three independent variables in substructure II.

Heteroskedasticity Test

The results of the heteroskedasticity test on substructures I and II show that there is no heteroskedasticity in the regression model.

Path Analysis Coefficient of Determination (R2)

The coefficient of determination is used to measure the extent to which the influence of the independent variables can explain the dependent variable. The higher the coefficient of determination (R2), the better the independent variables can explain the dependent variable. For structural equations I and II, the values of the coefficient of determination (R2) are given below.

Table 8. Coefficient of Determination (R2) Substructure I

Summary model						
Model	R	R Square	Adjusted R Square	Std. Error of the Estimate		
1	.605a	.366	.353	4.21415		
a. Predictors: (Constant), Remuneration, Emotional Intelligence						

Table 8 shows the determination value (adjusted R-Square) is 0.353, or 35.3%. The value can be interpreted as meaning that the variables of emotional intelligence and remuneration are able to influence motivation by 35.3%. The remaining 64.7% is influenced by other factors.

Table 9. Coefficient of Determination (R2) Substructure II

Summary model						
Model	R	R Square	Adjusted R Square	Std. Error of the Estimate		
1	.618a	.382	.364	3.95511		
a. Predi	a. Predictors: (Constant), Motivation, Emotional Intelligence, Remuneration					

Table 9 presents the level of significance or appropriateness of the relationship between the variable of emotional intelligence and remuneration on employee performance through motivation at Medan Aviation Polytechnic in the path analysis in this research, resulting in a coefficient of determination (adjusted R square) of 0.364 or 36.4%. The value can be interpreted as meaning that the variables of emotional intelligence, remuneration, and motivation influence the performance of employees by 36.4%. The remaining 63.6% is influenced by other variables.

Simultaneous Significance Test (F Statistic Test)

The F test aims to examine the effect of the emotional intelligence variable (X1) and remuneration (X2) on the motivational variable (Z), either simultaneously or sequentially. ANOVA (testing F) is a step in linear regression that determines whether the regression model can predict the correlation and influence relationship between the dependent and independent variables.

Table 10 Simultaneous Significance Test (F-Statistics Test) Structure I

A	NOVA						
Ν	Iodel	Sum of Squares	df	Mean Square	F	Sig.	
1	Regression	1034.250	2	517.125	29.119	.000b	
	Residual	1793.663	101	17,759			
	Total	2827.913	103				
a. Dependent Variable: Motivation							
b	b. Predictors: (Constant), Remuneration, Emotional Intelligence						

In Table 10 of the simultaneous structural equation I, we can see that the variables of emotional intelligence and remuneration affect motivation simultaneously. This can

be proven by the F-count value of 29.119 and a significance value of 0.000, while the F-table uses 3.09 and a significance value of 0.05. The Ftable decision is the result of

reducing the number of independent variables and deducting 1 from the number of samples, namely df2 = n-k-1 = 104-2-1 = 101, and F-count > F-table, or 184.218 >

3.09, and a significant 0.000 <0.05. Therefore, H1 is accepted and H0 is rejected.

Table 11. Simultaneous Significance Test (F-Statistics Test) Structure II

ANOVA						
Model	Sum of Squares	df	Mean Square	F	Sig.	
1 Regression	967.085	3	322.362	20.608	.000b	
Residual	1564.290	100	15,643			
Total	2531.375	103				
a. Dependent Variable: Employee Performance						
o. Predictors: ((Constant), Motivation	n, Em	otional Intelliger	ice, Remu	neratio	

Using Table 11 on the simultaneous structural equation II, it shows that the calculated F-value is 20.608 and a significance value of 0.000, while the F-table uses 2.70 and a significance value of 0.05. The F-table decision is the result of reducing the number of independent variables from the number of samples, namely df2 = n-k = 104-4 = 100, and the

number of variables is reduced by 1, so that df1 = k-1 = 4-1 = 3. The data above indicate that F-count > F-table (20.608 > 2.70) and probability (0.000 < 0.05). Thus, it can be concluded that H1 is accepted and H0 is rejected, which means emotional intelligence, remuneration, and motivation simultaneously have a positive and significant effect on employee performance.

Partial Significance Test (t-Statistics Test) Structural Similarity Band Analysis I

Table 12. Partial Significance Test (t-Statistics Test) Structure I: Emotional Intelligence and Remuneration on Motivation

Coefficients					
	Unstandard	lized Coefficients	Standardized Coefficients	3	
Model	В	Std. Error	Beta	t	Sig.
1(Constant)	13.331	2,946		4.525	.000
Emotional Intelligence	.169	.074	.198	2,280	.025
Remuneration	.704	.124	.495	5,698	.000
a. Dependent Variable: 1	Motivation				

The size of the t-table number with the conditions $\alpha = 0.05$ and dk = (n-k) or (104-3) = 101. From these conditions, the t-table number is 1.660. Table 12 shows as follows. 1. Emotional intelligence has a positive and significant effect partially on motivation. This is shown by the t-count value (2.280) > 1.660 and a significant value (0.025) <0.05. This means that if the emotional intelligence

variable (X1) is increased by one unit, then motivation (Z) will increase by 0.169.

2. Remuneration has a partially positive and significant effect on motivation. This is shown from the t-count value (5.698) > 1.664 and a significant value (0.000) <0.05. This means that if the remuneration variable (X2) is increased by one unit, motivation (Z) will increase by 0.704.

Structural Equation Band Analysis II

Table 13. Partial Significance Test (t-Statistics Test) Structure II: Emotional Intelligence, Remuneration and Motivation on Employee Performance

e								
Coefficients								
	Unstandardized Coefficients Standardized Coefficients							
Model	В	Std. Error	Beta	t	Sig.			
1(Constant)	12,836	3.033		4.233	.000			
Emotional Intelligence	.143	.071	.178	2.011	.047			
Remuneration	.269	.133	.200	2.018	.046			
Motivation	.355	.093	.375	3.801	.000			
a. Dependent Variable: I	Employee 1	Performance						

If t-count > t-table, then H0 is rejected and Ha is accepted and vice versa if t-count < t-table, then H0 is accepted and Ha is rejected. The magnitude of the ttable number with the conditions $\alpha = 0.05$ and dk = (n-k) or (104-4) = 100. From these conditions the t-table number is 1.660. Table 13 explains as follows:


- 1. Emotional intelligence has a positive and significant effect partially on employee performance. This can be seen from the t-count (2.011) > t-table (1.660) and the significant value (0.047) < (0.05). This means that if the emotional intelligence variable (X1) is increased by one unit, the employee's performance (Y) will increase by 0.143.
- 2. Remuneration has a positive and significant effect partially on employee performance. This can be seen from the t-count (2.018) > t-table (1.660) and the

- significant value (0.046) < (0.05). This means that if the remuneration variable (X2) is increased by one unit, the employee's performance (Y) will increase by 0.269.
- 3. Motivation has a positive and significant effect partially on employees. This can be seen from the t-count value (3.801) > (1.660) and the significant value (0.000) < (0.05). This means that if the motivation variable (Z) is increased by one unit, the employee's performance (Y) will increase by 0.355.

Sobel's Test

The effect of emotional intelligence on employee performance through motivation

The results of the analysis with the Sobel Test Calculator for the significance of mediation by Kris Preacher are as follows:



Sobel test statistic: 1.95980796

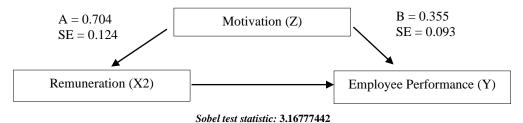
 ${\it Two-tailed\ probability:} 0.05001824$ Figure 3. The Sobel Test of the effect of emotional intelligence on employee performance through motivation

The results of the Sobel test statistic show that the impact of motivation (Z value) as a reciprocal variable between emotional intelligence and employee performance is 1.96. Because the Z-value obtained is greater than 1.96 and the significance value is lower than 0.05, it is concluded that the indirect effect is positive and significant, which means motivation can be an

intervening variable in the relationship between the influence of emotional intelligence on employee performance.

The effect of remuneration on employee performance through motivation

The Sobel Test Calculator was used to figure out how important Kris Preacher's mediation was. Here are the results:



Two-tailed probability:0.00153611
Figure 4. The Sobel Test of the effect of remuneration on employee performance through motivation

The results of the statistical analysis of the Sobel test show that the statistical value (Z-value) for the influence of the motivational variable as an intervening variable between remuneration and employee performance is 3.17 and is significant on the two-tailed probability scale with the number 0.002. Because the Z-value is 3.17, which is greater than 1.96, and the p-value is 0.002, which is less than 0.05, it is concluded that remuneration indirectly has a positive and significant effect on employee performance through motivation at the Medan Aviation Polytechnic.

Calculation of the effect of emotional intelligence and remuneration on employee performance through motivation

Table 14. Calculation of the effect of emotional intelligence and remuneration on employee performance through motivation as a mediating relationship

Direct	Path	Indirect	Path
effect	Coefficient	Effect	Coefficient
$X1 \longrightarrow Y$	0.178	$X1 \longrightarrow Z \longrightarrow Y$	0.198 x 0.375
			= 0.074
$X2 \longrightarrow Y$	0.200	$X2 \longrightarrow Z \longrightarrow Y$	0.495 x 0.375
			= 0.186
$z \longrightarrow Y$	0.375		

Based on the results of the mediation test in Table 14:

- 1. The total effect of emotional intelligence on employee performance through motivation is 0.178 + 0.074 = 0.252.
- 2. The total effect of remuneration on employee performance through motivation is 0.200 + 0.186 = 0.386.

Based on the explanation, the following line diagram can be drawn:

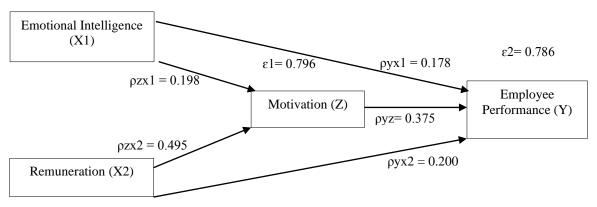


Figure 5. Diagram of Influence Between Variables

Path Analysis Results

Table 15. Results of Path Analysis

14070 107 110	suits of Fath Analy	310		
Hypothesis	Positive / Negative	Significant / Not Significant	Mediate / Not Mediate	Description
Emotional Intelligence has a positive and significant	Beta Value =	0.047 < 0.05	-	Accepted
1 7	0.178 (Positive)	(Significant)		
Polytechnic.				
Remuneration has a positive and significant effect on	Beta Value =	0.046 < 0.05	-	Accepted
Employee Performance at Medan Aviation Polytechnic.	0.200 (Positive)	(Significant)		
Emotional Intelligence has a positive and significant	Beta Value =	0.025 < 0.05	-	Accepted
effect on the motivation of Employees at Medan	0.198 (Positive)	(Significant)		_
Aviation Polytechnic.				
Remuneration has a positive and significant effect on the	Beta Value =	0.000 < 0.05	-	Accepted
motivation of Employees at Medan Aviation	0.495 (Positive)	(Significant)		
Polytechnic.				
Motivation has a positive and significant effect on	Beta Value =	0.000 < 0.05	-	Accepted
Employee Performance at Medan Aviation Polytechnic.	0.375 (Positive)	(Significant)		_
Emotional Intelligence has a positive and significant	Beta Value =	0.05 < = 0.05	1.96 > = 1.96	Accepted
effect on Employee Performance through motivation at	0.074 (Positive)	(Significant)	(Mediate)	
Medan Aviation Polytechnic.				
Remuneration has a positive and significant effect on	Beta Value =	0.002 < 0.05	3.17 > = 1.96	Accepted
Employee Performance through motivation at Medan	0.186 (Positive)	(Significant)	(Mediate)	
Aviation Polytechnic.	·		·	
	Emotional Intelligence has a positive and significant effect on Employee Performance at Medan Aviation Polytechnic. Remuneration has a positive and significant effect on Employee Performance at Medan Aviation Polytechnic. Emotional Intelligence has a positive and significant effect on the motivation of Employees at Medan Aviation Polytechnic. Remuneration has a positive and significant effect on the motivation of Employees at Medan Aviation Polytechnic. Motivation has a positive and significant effect on Employee Performance at Medan Aviation Polytechnic. Emotional Intelligence has a positive and significant effect on Employee Performance through motivation at Medan Aviation Polytechnic. Remuneration has a positive and significant effect on Employee Performance through motivation at Medan Aviation Polytechnic.	Hypothesis Emotional Intelligence has a positive and significant effect on Employee Performance at Medan Aviation Polytechnic. Remuneration has a positive and significant effect on Employee Performance at Medan Aviation Polytechnic. Emotional Intelligence has a positive and significant effect on the motivation of Employees at Medan Aviation Polytechnic. Remuneration has a positive and significant effect on the motivation of Employees at Medan Aviation Polytechnic. Remuneration has a positive and significant effect on the motivation of Employees at Medan Aviation Polytechnic. Motivation has a positive and significant effect on Employee Performance at Medan Aviation Polytechnic. Emotional Intelligence has a positive and significant effect on Employee Performance at Medan Aviation Polytechnic. Emotional Intelligence has a positive and significant effect on Employee Performance through motivation at Medan Aviation Polytechnic. Remuneration has a positive and significant effect on Employee Performance through motivation at Medan Aviation Polytechnic.	Hypothesis Positive / Negative Significant / Not Significant	Hypothesis Positive

DISCUSSION

The effect of emotional intelligence on employee performance

The pattern of human interaction and the number of relationships formed emotional determined by intelligence. Someone who is emotionally intelligent can control their emotions, which affects how they react to people, the quality of their relationships, and their success at work. **Employees** with strong emotional intelligence understand how to concentrate, what they want, and how to get it; therefore, they are more productive. The results of the partial test reveal that the emotional intelligence of Medan Aviation Polytechnic personnel has a positive and significant employee performance, impact on indicating that the hypothesis is accepted. In other words, a good employee with emotional intelligence may boost employee performance. An emotional intelligence investigation of Medan Aviation Polytechnic personnel found that it had a positive and significant impact on employee performance. This result of the study is consistent with those of prior research such as that by Fakriyadi (2022), Alamsyah (2022), and Hutapea (2022).

The effect of remuneration on employee performance

Regarding remuneration, it is the overall remuneration received by employees as a result of carrying out work organized in the form of money, in the form of salaries, wages, bonuses, incentives, and other benefits (Effendii, 2018), such as holiday allowances, meal allowances, health leave allowances, and meal money. Fauzi (2014) found that remuneration has a positive effect performance; this means that if employees receive remuneration that is in accordance with what has been done in the company, then employees tend to do their best for the company and try to improve their performance in the company. Based on the results of the study through the partial test, it shows that remuneration has a positive and significant effect on the performance of employees at the Medan Aviation Polytechnic. That is. good remuneration will be able to improve employee performance, so leaders at the Medan Aviation Polytechnic must pay attention to the amount of remuneration received by their employees and also regarding timeliness. The results of this study are in line with Fazrin (2021); Pasaribu (2020); Sultan (2021); Aromega, Kojo, and Lengkong (2019); and contrast with Praadita (2017), which discovered that remuneration has a negative and significant effect on employee performance.

The effect of emotional intelligence on employee motivation

According research. emotional to intelligence has a positive and significant impact on employee motivation at Medan Aviation Polytechnic. That is, high levels of emotional intelligence may boost employee motivation. The findings of this study complement those of Indy (2021), who found that research on emotional intelligence influences work motivation; however, they contradict those of Pardede who (2020),found that emotional intelligence has a negative impact on employee motivation.

The effect of remuneration on employee motivation

The partial test findings demonstrate that remuneration has a positive and significant influence on employee motivation at Medan Aviation Polytechnic. In other words, excellent remuneration may enhance staff motivation. The results of this study are consistent with those of Astuti and Kurnia (2021), Adha (2020), and Pramita, Djawoto, and Soekotjo (2020).

The effect of motivation on employee performance

Work motivation enhances one's enthusiasm. According to Robbins (2015), motivation is a mechanism that drives workers' intensity, direction, and ongoing efforts toward accomplishing organizational

objectives. Intensity reflects how hard people work. As per Riyadi (2011), work motivation impacts employee performance. Murty and Hudiwinarsih (2012) discovered that work motivation has a considerable impact on employee performance. Thus, according to Hadi (2020), when work motivation implies a shift or rise in work motivation, performance will improve. The study's partial test results indicate that motivation has a positive and significant impact on staff performance at the Medan Aviation Polytechnic. That is, high levels of enhance motivation may employee performance. This study's findings consistent with those of Pardede and Indrawati (2020),Febrianti Priyatmono (2017), and Hadi (2020), who discovered that work motivation has an influence employee performance. on Kurniawan (2020) discovered the inverse: job motivation has no influence employee performance.

The effect of emotional intelligence on employee performance through motivation

The findings of the research utilizing the Sobel test statistic indicate that the motivation variable might serve as an intervening variable between emotional intelligence and employee performance. It be stated that, via motivation, mav emotional intelligence indirectly has a favorable and considerable influence on employee performance. According to the simultaneous significance test, emotional intelligence, remuneration, and motivation have a significant and positive impact on employee performance. These findings are Hutapea's consistent with findings. However, contrary to the findings of Primadya's (2022)study, emotional intelligence does not have a major beneficial impact on employee performance through motivation.

The effect of remuneration on employee performance through motivation

The Sobel test demonstrates that the motivation variable may serve as an intervening variable in the link between remuneration and employee performance. It may be established that remuneration has a significant and positive influence employee performance via motivation. According to the simultaneous significance test, emotional intelligence, remuneration, and motivation have a substantial favorable impact on employee performance. Astuti and Kurnia (2021), Adha (2020), Pramita et al. (2020), and Subchanifa (2020) all found that remuneration has an effect on employee performance that is mediated by work motivation. This study also found that better bonuses and incentives, as well as the availability of suitable facilities, drive staff to improve their performance.

CONCLUSION

According to the study's objectives and research results, emotional intelligence has a positive and significant effect on employee performance, remuneration has a positive significant effect on employee performance, emotional intelligence has a positive and significant effect motivation, and motivation has a positive significant effect on employee performance. Through motivation, emotional intelligence has a significant and influence on employee positive performance. Through motivation, remuneration has a positive and significant employee performance. influence on Consequently, it is recommended that Medan Aviation Polytechnic Management To optimize organizational performance, it is advised that training be offered to workers at Medan Aviation Polytechnic to emotional intelligence, enhance their particularly in terms of their communication skills. It is recommended that the Medan Aviation Polytechnic be able to implement measures to enhance BLU revenues so that agencies can pay staff on time. The Medan Aviation Polytechnic desires to be able to

create a reward system for staff in order to inspire them further and enhance their performance. Future researchers will be able to evaluate other factors, such as leadership, work environment, and job satisfaction, at the Medan Aviation Polytechnic.

Declaration by Authors Acknowledgement: None **Source of Funding:** None

Conflict of Interest: The authors declare no

conflict of interest.

REFERENCES

- 1. Arnada, S. T. (2021). Analysis of Talent Management and Self Efficacy of Employee Performance through Career Development at PT. Pos Indonesia (Persero) Binjai Region. International Journal of Research and Review Vol 8.
- 2. Akbar, S. (2018). Analisa Faktor-Faktor yang Mempengaruhi Kinerja Karyawan. *Jurnal Ilmu Administrasi Negara dan Bisnis*, 2 (1).
- 3. Ghozali, Imam. (2015). *Aplikasi Multirelative dengan Program IBM SPSS* 23. Semarang: Badan Penerbit Universitas Diponegoro.
- Goleman, Daniel. (2015). Kecerdasan Emosional: Mengapa EI lebih penting dari pada IQ, terj. T. Hermaya. Jakarta: Gramedia Pustaka utama.
- 5. Harvard Business Review. (2017). *HBR Guide to Emotional Intelligence*. Boston: Harvard Business Review Press.
- 6. Hidayat, Rahmad, Teddy Chandra dan Harry P. Panjaitan. (2018). Influence Of Organizational Culture, Work Motivation, and Leadership Style on Job Satisfaction and Employee Performance at Gas Station in Rokan Hilir. *Jurnal Ekonomi*.

- 7. Hutapea, Aturma dan Mafizatun Nurhayati. (2022). Effect's Emotional Intelligence and Organizational Commitment on Employee Performance Through Work Motivation. *International Journal of Indonesian Business Review*, Vol.1, No.1.
- 8. Primadya, Resika, Mario Dirgantara dan Nurfitri. (2022). Pengaruh Kecerdasan Emosional terhadap Kinerja Pegawai melalui Motivasi Di Komisi Pemilihan Umum Kota Sungai Penuh. *JAN Maha*. Vol.4, No.8.
- Ristiyani, Fitri. (2020). Pengaruh Remunerasi, Disiplin Kerja dan Beban Kerja terhadap Kinerja Karyawan dengan Kepuasan Kerja sebagai Variabel Intervening pada BNI Syariah KC Semarang.
- Robbin, S. P dan Judge Timothy. (2015).
 Perilaku Organisasi. Edisi Keenam Belas.
 Jakarta: Salemba Empat.
- 11. Sugiyono. (2017). *Metode Penelitian Kuantitatif, Kualitatif dan* R & D. Bandung: Alfabeta.
- 12. Widyandi, Anak Agung Dwi, Ni Putu Ayu Sintya Saraswati dan I Negah Basma Wijaya. (2019). The Mediating Role of Turnover Intention on The Relationship Between Job Satisfaction and Employee Performance: Evidance from KSU Sinar Dana Mandiri Employees. *International Journal of Applied Business & International Management*, 4 (3).

How to cite this article: Bella Noer Achaddiah, Prihatin Lumbanraja, Yeni Absah. An analysis of emotional intelligence and remuneration on employee performance via work motivation at Medan Aviation Polytechnic. *International Journal of Research and Review*. 2023; 10(2): 514-525.

DOI: https://doi.org/10.52403/ijrr.20230260
